



November 2024 COF

PractiScore Template: Here is the link for the PractiScore template for this month's COF. This template has all the stages already built for you, if you don't want to create them yourself. <u>PractiScore Template</u>

DFAT Range Card: The DST Precision DFAT allows you to use the rifle and optic to dryfire practice in a very small area such as your garage, living room, or even bedroom. With this adapter most scopes focus in the 11-15 feet range. You can find this month's COF range card here. <u>DFAT Range Practice Range Card</u>

COF Designer: This COF was designed by Matthew Watson out of East Liverpool, Ohio. Matthew is the Match Director for Ohio Valley Rimfire Association out of Lisbon, Ohio. Matthew recently hosted the Squatch X-ing NRL22X match. This COF is pretty fun and challenging. Thank you, Matthew on this COF.

If you have questions about the COF please email us at info@NRL22.com

Starting Position: Unless otherwise stated, starting positions are always standing, rifle at the high ready and all gear in hand, mag in, action open. The high ready position means that the rifle is held by the competitor with the muzzle pointing approximately 45 degrees skyward and towards the downrange targets. If your range has stricter rules on starting positions, make sure to follow your range's rules and regulations.

Range requirements: This month's COF will require a 55-gal barrel, chair, rooftop, 3 cinder blocks, pyramid, ladder, a shot timer or stopwatch that can time down to a hundredths of a second, and the NRL22 standard target package. Left over targets: 1x 1.5", 1x 2", 4", 5", and 6"

Scoring submissions: In accordance with the 2025 NRL22 rules, Match Directors are required to submit scores within 7 days of their match concluding. You can submit your NRL22 (5 stages only) scores through the NRL22 website using the PractiScore URL located <u>HERE</u>. If you don't have that ability, then download the NRL22 Scoresheet Submission Spreadsheet from the MD Resources section found <u>HERE</u>. Submit your spreadsheet through the NRL22 website along with the match admin fee which can be found <u>HERE</u>. Keep in mind that only NRL22 members are eligible for prizes and while we have a 7-day grace period for membership, if the prizes are already distributed, it is the competitor's loss.

Live Stream: The live show for prizes will happen on **December 15, 2024.** The show will be streamed through Facebook Live. If you have questions, ask them during the live show and we will answer them for you.





November 2024 COF

Here is the running list of approved out-of-production rifles that will remain in base division. These rifles must be in their original factory configuration to be eligible for base division. The only modifications to those rifles are the ones listed in the NRL22 Rules Section 5. B. 3. The burden of providing solid evidence for inclusion into base division rests squarely on the shooter, and the MD makes the final call on which division the shooter's rifle gets classified in. If there are out-of-production rifles that are not on this list, please email us at info@nrl22.com with the manufacturer, model number, and MSRP (not MAP) with a website where it was to be considered for inclusion.

- · CZ 452 (all models)
- · CZ 455 (all models)
- Savage (all models, except Savage Anschutz)
- · Ruger (all models)
- · Marlin/Glenfield
 - Levermatic
 - o Model(s) 780, 880, 980
 - o XT-22
- Mossberg (all models)
- · Winchester
 - o Model 69 & variants
 - Model 131 & 141 (including SR variants)
- Cooey
 - o 64 (predecessor to Savage 64)
 - Example #1: The CZ 452 American had an MSRP of \$409.00 in 2007. Inflation adjustment puts that MSRP at \$631.10 in 2024. This is clearly in line with many other "base division" rifles including several versions of the CZ 457.
 - Example #2: The CZ 455 Varmint Precision Trainer had an MSRP of \$967 in 2018. Inflation adjustment puts that MSRP at \$1,218.50 in 2024. Unless the competitor is electing to shoot with iron sights, it would be practically impossible for this model to stay under the applicable \$\$\$ threshold.
 - Example #3. The Winchester Model 52 Sporter had an MSRP of just \$88.50 in 1934. However, 90 years of compound inflation really adds up. Inflation adjustment puts that MSRP at \$2,094.04 in 2024. The Model 52 will be a ton of fun to shoot, ...in Open division.

Inflation/compound interest calculator can be found here

Terms of Use





1. I Keep My Feathers Numbered

Time: 120 Sec

Round Count: 12

Ranges and Targets:	Target Size(s)	
Option 1 – 45 yds: ¼" & ½" on KYL	MOA	MILS
· ,	0.5, 1.1	0.2, 0.3
55 yds: ¾" & 1" on KYL	1.3, 1.7	0.4, 0.5
65 yds: 2" on a single hanger	2.9	0.9
95 yds: 3" on a single hanger	3	0.9

Option 2 – Same targets and distance with a par time of 105 seconds.

Restrictions: None

Points: 10 points per impact, 120 points possible

Start Position: Standing, rifle at the high ready and all gear in hand, mag in, action open	Adaptive Recommendation: Same target engagement. The chair seat may be replaced with a bench or 55-gal barrel.
Description: On the start signal, engage the targets with 1 shot each in the following manner and order:	4 95 4 95 4 95 4 95
• 55-gal Barrel: Targets 4, 3, 4	$1 \qquad \qquad$
• Chair seat: Targets 3, 4, 3	Los Contraction
 55-gal Barrel: Target 2 – Large, Small, Large 	
 Chair Seat: Target 1 – Small, Large, Small 	T SFOOT

Terms of Use





2. Shoot N' Toot N' Turkey Trottin'

Time: 120 Sec

Round Count: 10

Ranges and Targets:	Target Size(s)	
Option 1 EG vdc: 1" 9 1 E" on a double banger	MOA	MILS
Option 1 – 56 yds: 1" & 1.5" on a double hanger	1.7, 2.6	0.5 <i>,</i> 0.7
56 yds: 1" & 1.5" on a double hanger	1.7, 2.6	0.5, 0.7
86 yds: 2.5" on a double hanger	2.8	0.8

Option 2 – Same targets and distance with a par time of 105 seconds

Restrictions: None

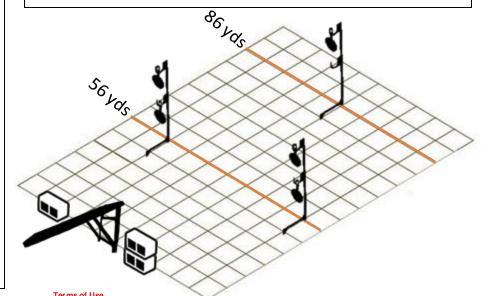
Points: 10 points per impact, 100 points possible

Start Position: Standing, rifle at the high ready and all gear in hand, mag in, action open

Description: On the start signal, engage the targets with 1 shot each in the following order and manner:

- Left Cinder Block: Left Large, Right Large
- Rooftop: Left Large, Middle (Far), Right Large
- Right Cinder Blocks: Right Small, Left Small
- Rooftop: Right Small, Middle (Far), Left Small

Adaptive Recommendation: Same target engagement. Place 1 cinder block on an elevated position and alternate from the cinder block to the rooftop as directed.







3. Pop Up Turkey Timer

Time: 120 Sec

Round Count: 10

Ranges and Targets:

Option 1 – 78 yds: 3" on a double hanger

Option 2 - 135 yds: 6"

Target Size(s)MOAMILS3.71.1Target Size(s)MOAMILS4.21.2

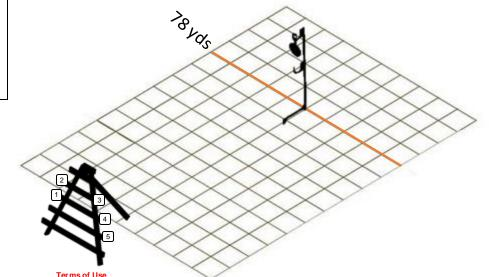
Restrictions: None

Points: 10 pts per impact plus 0.1 bonus points per second remaining. For the **PractiScore NRL22 template, enter the total time elapsed in seconds.**

Start Position: Standing, rifle at the high ready and all gear in hand, mag in, action open

Description: On the start signal, engage the target with 2 shots from the 5 marked positions.

Note: If you can't reach the 4th rung, then all positions will drop down 1 rung i.e. position 1 would be on the 2nd last rung and position 5 would be on the last rung. Adaptive Recommendation: Same target engagement. Alternate between the 2 highest positions you can safely engage the target from.







4. Never Trust A COF w/o a Tank Trap

Time: 120 Sec

Round Count: 10

Ranges and Targets:

Option 1 – 75 yds: 2" & 2.5" on a double hanger

Option 2 – 147 yds: 4" & 5"

 MOA
 MILS

 2.5, 3.2
 0.7, 0.9

 Target Size(s)

 MOA
 MILS

 2.6, 3.2
 0.8, 0.9

Restrictions: None

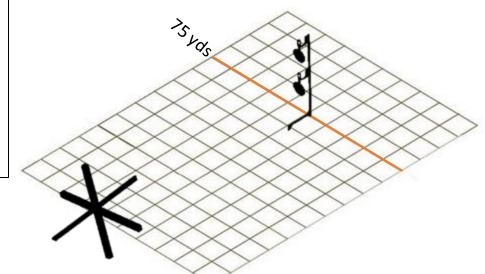
Points: 10 points per impact, 100 points possible

Start Position: Standing, rifle at the high ready and all gear in hand, mag in, action open

Description: On the start signal, engage the targets in the following order and manner:

- Left Tip: Large x 2
- Right Tip: Small x 2
- Middle Tip: Large then Small
- Center: Small then large
- Prone (Under the tank trap): Large then small

Adaptive Recommendation: Same target engagement. Use only the 3 tips. Center will be engaged from the left tip and prone will be engaged from the right tip.



Terms of Use





5. It's All Gravy

Time: 120 Sec

Round Count: 12

Ranges and Targets:	Target Size(s)	
Option 1 – 84 yds: 2.5" on a single hanger	MOA	MILS
	2.8	0.8
100 yds: 3" on a single hanger	2.9	0.8
	Target Size(s)	
	Target	Size(s)
Option $2 - 160$ yds: 5"	Target MOA	Size(s) MILS
Option 2 – 160 yds: 5" 200 yds: 8"	U U	•••

Restrictions: None

Points: 10 points per impact, 120 points possible

Start Position: Standing, rifle at the high ready and all gear in hand, mag in, action open

Description: On the start signal, engage the target in the following order and manner:

- Position 1 (4th rung): Near x 2, Far x 1
- Position 2 (1st rung): Far x 1, Near x 2
- Position 3 (5th rung): Near x 2, Far x 1
- Position 4 (2nd rung): Far x 1, Near x 2

Note: If you are unable to reach the 5th rung, then position 1 and position 3 will drop down 1 rung each i.e. position 1 will be on the 3rd rung and position 3 will be on the 4th rung.

Adaptive Recommendation: Same target engagement. Alternate between the 2 highest rungs you can safely reach.

