



December 2024 COF

PractiScore Template: Here is the link for the PractiScore template for this month's COF. This template has all the stages already built for you, if you don't want to create them yourself. <u>PractiScore Template</u>

DFAT Range Card: The DST Precision DFAT allows you to use the rifle and optic to dryfire practice in a very small area such as your garage, living room, or even bedroom. With this adapter most scopes focus in the 11-15 feet range. You can find this month's COF range card here. <u>DFAT Range Practice Range Card</u>

COF Designer: This COF was designed by Dominic Thompson. Dominic is the Co-Owner of NRL22 and the Co-Director of Match Operations. Dominic has been an NRL22 and NRL22X Match Director since 2019 at Fort Campbell, KY. Thank you Dominic for this COF.

If you have questions about the COF please email us at info@NRL22.com

Starting Position: Unless otherwise stated, starting positions are always standing, rifle at the high ready and all gear in hand, mag in, action open. The high ready position means that the rifle is held by the competitor with the muzzle pointing approximately 45 degrees skyward and towards the downrange targets. If your range has stricter rules on starting positions, make sure to follow your range's rules and regulations.

Range requirements: This month's COF will require a 55-gal barrel, sawhorse, rooftop, tank trap, pyramid, 3 cinder blocks, chair, 3 tires, a shot timer or stopwatch that can time down to a hundredths of a second, and the NRL22 standard target package. Left over targets: 1x 1", 1x 1.5", 1x3", 4", 5", and 6"

Scoring submissions: In accordance with the 2025 NRL22 rules, Match Directors are required to submit scores within 7 days of their match concluding. You can submit your NRL22 (5 stages only) scores through the NRL22 website using the PractiScore URL located <u>HERE</u>. If you don't have that ability, then download the NRL22 Scoresheet Submission Spreadsheet from the MD Resources section found <u>HERE</u>. Submit your spreadsheet through the NRL22 website along with the match admin fee which can be found <u>HERE</u>. Keep in mind that only NRL22 members are eligible for prizes and while we have a 7-day grace period for membership, if the prizes are already distributed, it is the competitor's loss.

Live Stream: The live show for prizes will happen on January 13, 2025 The show will be streamed through Facebook Live. If you have questions, ask them during the live show and we will answer them for you.





December 2024 COF

Here is the running list of approved out-of-production rifles that will remain in base division. These rifles must be in their original factory configuration to be eligible for base division. The only modifications to those rifles are the ones listed in the NRL22 Rules Section 5. B. 3. The burden of providing solid evidence for inclusion into base division rests squarely on the shooter, and the MD makes the final call on which division the shooter's rifle gets classified in. If there are out-of-production rifles that are not on this list, please email us at info@nrl22.com with the manufacturer, model number, and MSRP (not MAP) with a website where it was to be considered for inclusion.

- · CZ 452 (all models)
- · CZ 455 (all models)
- Savage (all models, except Savage Anschutz)
- · Ruger (all models)
- · Marlin/Glenfield
 - Levermatic
 - o Model(s) 780, 880, 980
 - o XT-22
- · Mossberg (all models)
- · Winchester
 - o Model 69 & variants
 - Model 131 & 141 (including SR variants)
- Cooey
 - o 64 (predecessor to Savage 64)
 - Example #1: The CZ 452 American had an MSRP of \$409.00 in 2007. Inflation adjustment puts that MSRP at \$631.10 in 2024. This is clearly in line with many other "base division" rifles including several versions of the CZ 457.

Example #2: The CZ 455 Varmint Precision Trainer had an MSRP of \$967 in 2018. Inflation adjustment puts that MSRP at \$1,218.50 in 2024. Unless the competitor is electing to shoot with iron sights, it would be practically impossible for this model to stay under the applicable \$\$\$ threshold.

Example #3. The Winchester Model 52 Sporter had an MSRP of just \$88.50 in 1934. However, 90 years of compound inflation really adds up. Inflation adjustment puts that MSRP at \$2,094.04 in 2024. The Model 52 will be a ton of fun to shoot, ...in Open division.

Inflation/compound interest calculator can be found here

Terms of Use





----+ C:--(-)

1. Debi's Hurry Christmas

Time: 120 Sec

Round Count: 12

Ranges and Targets:

Option 1 – 45 yds: 1" on KYL	l arget Size(s)	
	MOA	MILS
63 yds: 1" on a single hanger	2.1	0.6
72 yds: 2" on a single hanger	1.5	0.4
, 3 6	2.7	0.8
89 yds: 2" on a single hanger	2.1	0.6
100 yds: 3" on a double hanger	2.9	0.8

Option 2 01 vday 2"	Target Size(s)	
Option 2 – 84 yds: 2"	MOA	MILS
100 yds: 2"	2.3	0.7
127 yds: 4"	1.9	0.6
	3	0.9
154 yds: 4"	2.5	0.7
174 yds: 6"	3.3	1

Restrictions: None

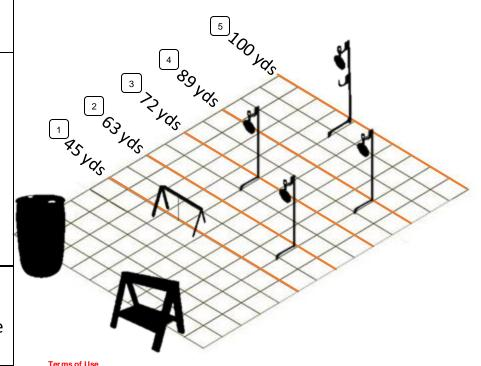
Points: 10 points per impact, 120 points possible

Start Position: Standing, rifle at the high ready and all gear in hand, mag in, action open

Description: On the start signal, engage the targets with 1 shot each in the following order:

- 1. 55-gal Barrel Targets 1, 3, 5
- 2. Prone Targets 2, 4
- 3. Top of sawhorse Targets 1, 3, 5
- 4. Prone Targets 2, 4
- 5. 55-gal Barrel Targets 1, 5

Adaptive Recommendation: Same target engagement but shoot odds from 55-gal barrel and evens from the sawhorse.







2. Don't Fall Like Santa Did

Time: 120 Sec

Round Count: 10

Ranges and Targets:

Option 1 – 84 yds: 1.5" & 2" on a double hanger

 Target Size(s)

 MOA
 MILS

 1.7, 2.3
 0.5, 0.7

Option 2 – Same targets and distance with a 90 sec par time.

Restrictions: None

Points: 10 points per impact, 100 points possible

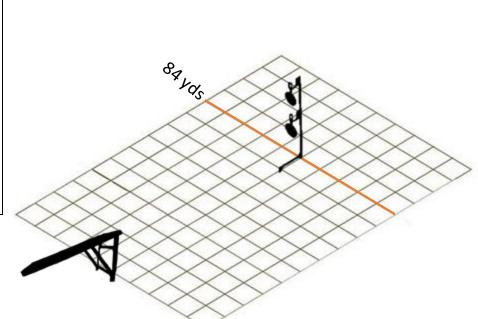
Start Position: Standing, rifle at the high ready and all gear in hand, mag in, action open

Description: On the start signal, engage the targets from Large to Small with 1 shot each, from the following positions on the rooftop in order:

- 1. Peak
- 2. Center
- 3. Bottom
- 4. Center
- 5. Peak

Note: The rooftop peak is facing to the right.

Adaptive Recommendation: Same target engagement. Instead of moving on the rooftop use a 55-gal barrel/bench. Alternate between the peak of the rooftop and the 55-gal barrel/bench.



Terms of Use





3. Noel Time Like The Present

Time: 120 Sec

Round Count: 12

Ranges and Targets:

Option 1 – 100 yds: 2.5" & 3" on a double hanger

 Target Size(s)

 MOA
 MILS

 2.4, 2.9
 0.7, 0.8

 Target Size(s)

 MOA
 MILS

 2.7, 3.2
 0.8, 0.9

Option 2 – 174 yds: 5" & 6"

Restrictions: None

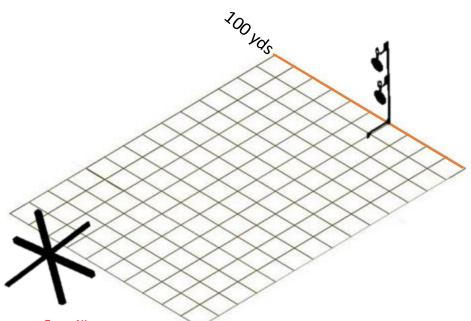
Points: 10 pts per impact plus 0.1 bonus points per second remaining. For the **PractiScore NRL22 template, enter the total time elapsed in seconds.**

Start Position: Standing, rifle at the high ready and all gear in hand, mag in, action open

Description: On the start signal, engage the targets from each tip and the center with 1 shot on the Large and 2 shots on the Small.

You may choose the position order to engage the targets from.

Adaptive Recommendation: Same target engagement. Use only the tips. You may repeat a tip, but it cannot be the most recently one used.



Terms of Use





4. Up & Down The Christmas Tree Time: 120 Sec Round Count: 10

Ranges and Targets:

Option 1 – 83 yds: 2.5" on a double hanger

Target Size(s)MOAMILS2.90.8

Option 2 – Same targets and distance with a 105 sec par time.

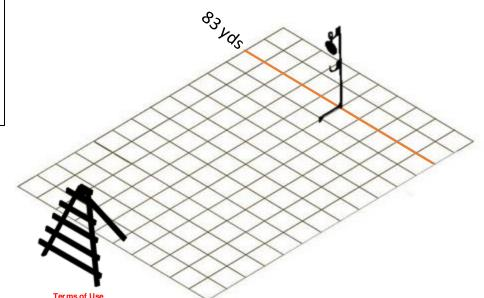
Restrictions: None

Points: 10 points per impact, 100 points possible

Start Position: Standing, rifle at the high ready and all gear in hand, mag in, action open

Description: On the start signal, engage the target with 1 shot from 10 different positions.

Note: Positions are the outside left and right 2x4 sections and the middle 2x4 sections. Adaptive Recommendation: Same target engagement. Alternate between 4 positions you can safely engage the target from. Positions may only be repeated once all 4 positions have been used at least once.







5. Don't Krampus My Stage

Time: 120 Sec

Round Count: 12

Ranges and Targets:	Target Size(s)	
Option 1 $\sqrt{7}$ $\sqrt{6}$ $\frac{1}{7}$ $\frac{9}{7}$ $\frac{3}{7}$ on a $\frac{1}{1}$ $\frac{1}{7}$	MOA	MILS
Option 1 – 47 yds: ½" & ¾" on a KYL rack	1, 1.5	0.3, 0.4
67 yds: 1.5" on a double hanger	2.1	0.6
95 yds: 2.5" on a double hanger	2.5	0.7
	Target Size(s)	
Option 2 – 78 yds: 1" & 1.5"	MOA	MILS
122 yds: 3"	1.2, 1.8	0.4, 0.5
	2.3	0.7
162 yds: 5"	2.9	0.9

Restrictions: None

Points: 10 points per impact, 120 points possible

Start Position: Standing, rifle at the high ready and all gear in hand, mag in, action open

Description: On the start signal, engage the targets with one shot each, Large to Small, in the following order and manner:

- 1. Cinderblocks Near to Far
- 2. Chair seat Far to Near
- 3. Tire stack Near to Far

Adaptive Recommendation: Same target engagement. Place a cinderblock and tire on an elevated position and alternate between the two props.

